

CHOOSING THE RIGHT SOLVER EXTERIOR COLOURS

Creating the perfect colour scheme for your home has never been easier with the wide range of colours from Solver

With over 90 years of experience in paint and colour, you can trust Solver to protect your home from the harsh Australian weather conditions, whilst creating a picture perfect exterior that will last for many years to come.



COLOUR INSPIRATION

your own colour scheme.

and reflect your style.

your home's architecture and surroundings.

Solver has sourced a number of stunning

exteriors in a variety of architectural styles

designed to provide you with inspiration for

We have arranged our most popular exterior colours into easy to use colour

palettes. Select your personal favourites

to complement your home's surroundings

HOW TO USE THIS CARD

Exterior colour schemes need to complement Solver has made choosing your perfect exterior colour scheme easy for you. Choose the colour palette or house image that appeals most to you. Each palette has been laid out in a range of popular light to dark colours which are suitable for exterior walls and architectural features.

> Soft neutrals and dark grey tones for trims are currently the most popular exterior colours. These popular colour palettes will help you create a stylish exterior.

COLORBOND® COLOURS

Solver has selected four Colorbond® colours at the bottom of each palette for you to use on your roof, window, door and trim areas. These colours have been designed to complement other colours in the palette.

SF1-100 176-10A

Pest Moss spe-060 / 19-300

53km Double SE1-040 | 26-306

Pearl Owl SE1-030 | 26-30A

Colorband® Windspray SF6-070 | 27-30E

SCS-070 / 18-40C

Makety Greek SQA-879 I 25-198

Manage Tred 5204-020 | 19-200

Kakadu Peth 509-046 | 19-350

TESTING YOUR COLOUR CHOICE

A sample pot is the perfect way to confirm your final colour choice. Brush out one square metre of paint and view your colour at different times of the day. Before making your final colour choice, check that it co-ordinates with roof and trim colours.



GREENS



NEUTRALS

Stony, natural colours work well on all house styles. Use different shades of the same colour for a seamless look to your exterior.

HINT

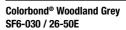
Use light and white colours to make a building look larger and accentuate architectural features.



| Fleecy Lined SA1-110 / 23-30C | Pale Mocca SD1-130 / 25-20D | Seagull SE1-080 / 25-40D | First Snow SE6-120 / 27-40D |
|-----------------------------------|------------------------------------|-------------------------------------|---------------------------------|
| | | | |
| Wallaby SF6-150 / 28-60D | Ice Volcano SD2-080 / 25-30E | Silk Noil SD3-070 / 24-60A | Grey Pearl SE6-070 / 27-30D |
| | | | |
| Macchiato SA1-170 / 23-10C | Silver Beech SD2-050 / 24-50B | Nala SD3-040 / 24-60C | Botany Grey SE1-050 / 26-50B |
| | | | |
| Black Russian SA1-010 / 23-50E | Thredbo Snow SC2-080 / 18-10C | Weathered Cedar SD2-020 / 24-50C | Seal Grey SE1-020 / 26-20B |
| | | | |
| Teriyaki SC4-010 / 24-20E | Turkish Coffee SC4-050 / 24-20D | Caribou SD1-010 / 24-40E | Dundee SF6-040 / 26-60B |
| | | | |


COORDINATING COLORBOND® COLOURS







SF6-060 / 23-30B SC6-060 / 18-40D SE2-010 / 26-60D





COORDINATING COLORBOND® COLOURS



Colorbond® Shale Grey Colorbond® Blue Ridge SA1-080 / 27-30A SE6-030 / 27-50A



Colorbond® Deep Ocean SF1-010 / 27-40C



Colorbond® Ironstone SF4-020 / 28-30D

BLUES

Tranquil blue colours are perfect for trims and accents of traditional homes, or try a blue mid tone for modern, rendered homes.

HINT

Always check the weather forecast before you start painting exteriors. Avoid painting in very high or low temperatures.



GREENS

Soft, natural shades of green are a sophisticated choice for both modern and traditional homes. They combine well with cream or charcoal accents.

HINT

a smoother and longer lasting



Mayan Mist Muslin Lilium **Breeze** SD2-150 / 24-50A SC4-100 / 26-50D SE6-130 / 13-40C SF1-100 / 28-10A White Asparagus **Celestial Ocean** Watercolour Vintage Veil SE4-080 / 13-30A SD4-110 / 25-50C SD5-090 / 19-20B SC5-070 / 18-60C Wallaby Grass SD4-070 / 25-10B Cloud **Beach Cave Peat Moss** SD3-060 / 25-40A SD6-050 / 19-30C SE2-060 / 26-40D Kentucky SE2-030 / 26-40E Serenity SD6-060 / 26-10D Slim Dusty SE1-040 / 26-30B Mange Tout SD4-030 / 19-20D

COORDINATING COLORBOND® COLOURS

Field Green

SD5-030 / 25-60C

Glass House Mountain

SE3-030 / 19-60B





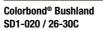
Pearl Owl

SE1-030 / 26-30A



Kakadu Path

SD5-040 / 19-30D







COORDINATING COLORBOND® COLOURS



Colorbond® Manor Red SB1-010 / 9-10D



Colorbond® Headland SB3-010 / 16-10B



Colorbond® Classic Cream SB6-070 / 17-60A



Colorbond® Paperbark SC5-050 / 24-10A

REDS, ORANGES & YELLOWS


The earthy hues of nature harmonise well with soft creams and honey tones. Use rich tones for front doors and architectural features.

HINT

your roof colour when painting your home. Paint doesn't need to match the roof, but it does need







PURPLES & PINKS

Classic purples and elegant shades of pink are popular for modern homes. Use bright colours sparingly, on larger areas use more muted tones. They work well in combination with grey neutrals.


HINT

Look at house styles and colours in your street to get ideas on what might work best for your home.



| Tulip White | Soft Touch | Raw Paper | Soft Comfort |
|------------------|------------------|------------------|------------------|
| SF6-130 / 22-50A | SB1-110 / 8-50B | SD1-110 / 23-40C | SA6-090 / 8-60A |
| | | | |
| Crystal Ball | Sedge | Electra | Quartz |
| SF5-050 / 28-50A | SA3-070 / 22-50B | SA1-120 / 23-50C | SB2-090 / 22-20D |
| | | | |
| Shimmer Dolphin | Claudia | Pewter | Taupe |
| SF5-060 / 28-50C | SA3-050 / 22-30D | SF6-140 / 22-30E | SA4-070 / 22-20A |
| | | | |
| Country Path | Barossa Vale | Merry Go Round | Nocturnal |
| SF6-160 / 28-60E | SA2-040 / 22-10E | SA3-040 / 22-20E | SA3-060 / 22-30C |
| | | | |
| Betty Boop | Dumbledore | Elephant | Ridgey |
| SF5-200 / 21-60C | SA2-010 / 15-10B | SA1-180 / 28-50B | SB1-020 / 16-10D |

COORDINATING COLORBOND® COLOURS



SF6-010 / 27-30C





Colorbond® Surfmist SD3-010 / 24-60B SA1-090 / 26-30E

OUTDOOR ENTERTAINING

Outdoor rooms are the perfect place to experiment with bold colours and fashionable shades. Pick a colour and then use outdoor accessories such as cushions to co-ordinate.


HINT

A lower gloss paint will hide surface imperfections and is especially suited to brick or uneven render work.






COORDINATING COLORBOND® COLOURS











SOLVER EXTERIOR PAINT

Whatever exterior surface of your home you are painting, Solver has the perfect paint finish for your job. Solver paints are made to the very highest professional standards, with a range of finishes to suit every application including: fence, roof, walls, doors and trims.













DURAGUARD

Duraguard® is a complete range of ultra premium, self priming water-based coatings, formulated to provide outstanding durability.

Solver Advanced Technology

Incorporating a combination of flexible polymers and ultra violet (U.V.) absorbers for the ultimate weather protection, Duraguard® also contains powerful anti-fungus agents to inhibit mould and fungal growth.

Duraguard Product Range

Duraguard® is the same product you have come to love and rely upon to protect your exterior surfaces. Available in four sheen levels - Matt, Low Sheen, Satin & Gloss, there's a product to suit every application.

15 Year Warranty

Duraguard's advanced technology means that we can now offer a 15 year Warranty against, flaking, peeling or blistering.

Agua Trim & Trims

A complete range of water based and traditional solvent based enamels designed to provide outstanding durability and performance on interior and exterior doors, windows and trims.

Preps

Preps is a comprehensive range of high performance undercoats, primers and sealers for Broad-walls, Timber and Metal. Comprised of both water and traditional solvent based products, there's a Prep coat for every application.

For more information call us on 132 101 or visit our website: **www.solverpaints.com.au**

All printed colours have been matched as close to the actual paint colour as the printing process will allow. Slight variation in shades may occur. Photographic and printed images may not represent the true colour. Solver, Maxi Wash, Enviroguard are registered trademarks of WP Crowhurst Pty Ltd. ABN 65 007 527 371. COLORBOND® and BlueScope® colour names are registered trade marks and TM colour names are trade marks of BlueScope Steel Limited.

